Introduction to Networks in DAQ

Niko Neufeld niko.neufeld@cern.ch

CERN

ISOTDAQ 2010, Ankara

Niko Neufeld niko.neufeld@cern.ch Introduction to Networks in DAQ

(4回) (1日) (日)

æ

Acknowledgments & Disclaimer

- ► Thanks to B. Martin for material on the ATLAS network
- Thanks to G. Liu and J.C. Garnier for comments and suggestions for an earlier draft of these lecture-notes
- Most of the material will be in parts familiar to at least some of you - I hope you discover some new angle
- In the same spirit I hope you can cope with a few "forward" references

(4回) (1日) (日)

Outline

Introduction

General Network technologies Moving the data around

Protocols

IP TCP/IP networking

Networks for Data Acquisition Efficiency Networking at the host side DAQ networks

Further Reading

< ∃⇒

General Network technologies Moving the data around

Definition of a network

A network is a collection of independent devices, which can communicate as peers with each other

- **peer**: There are no masters nor slaves on a network¹
- independent: The network exists as long as there are at least two connected devices

Examples:

- The telephone network
- Ethernet (IEEE 802.3)
- ATM (the backbone for GSM cell-phones)
- Infiniband
- Myrinet
- many, many more

Note: some of these have "bus"-features as well (Ethernet, Infiniband) Network technologies are sometimes functionally grouped

- Cluster interconnect (Myrinet, Infiniband) 15 m
- Local area network (LAN) (Ethernet), 100 m to 10 km
- ▶ Wide area network (WAN) (ATM, SONET) ≤ 50 km
- Storage Area network (SAN) (FibreChannel)
 ~ 100 m (for disk access)

イロト イヨト イヨト イヨト

General Network technologies Moving the data around

イロン イヨン イヨン イヨン

Terminology

Every art comes with its own language.

- linkspeed: The raw data transfer capacity of a physical link: also called bit-rate given in bit/s or bps
- bandwidth: data-transfer / second. Measured in bit/s or powers of ten(!): kilo, Mega, Giga, ...
- **octet**: synonym for byte (8 bits)
- MTU: maximum transmission unit, the maximum unit of data which can be transported as a single piece by a protocol (measured in bytes)

General Network technologies Moving the data around

Terminology 2

- packet, frame: synonyms² for a unit of data which is transported as a single piece
- latency: the time to transport a message between two points in a network (e.g. the forwarding latency of a switch is the time it takes for the packet to pass through the switch)
- NIC: Network Interface Card: the hardware part of a computer connected to the host-bus in charge of sending and receiving network traffic (nowadays usually not a separate "card")

Niko Neufeld niko.neufeld@cern.ch Introduction to Networks in DAQ

General Network technologies Moving the data around

イロン 不同と 不同と 不同と

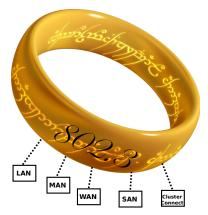
æ

One network to rule them all



General Network technologies Moving the data around

One network to rule them all



Ethernet, a.k.a. IEEE 802.3, has become almost synonymous with networking. More and more specialized networks are replaced by Ethernet or transported over Ethernet: Fiberchannel over Ethernet, iSCSI Everything you want and do not want to know is in a 1000 pages document [1], in which you will find many words except one: Ethernet

< ₫ > < Ξ

General Network technologies Moving the data around

イロン イヨン イヨン

The Ethernet frame

Pream-	Start-of-	MAC	MAC	802.1Q	Ether-	Payload	CRC	Inter-
ble	Frame-	desti-	source	header	type /	(data and		frame
	Delimiter	nation		(optional)	Length	padding)		gap
7 bytes	1 byte of	6 bytes	6	(4 bytes)	2 bytes	46-1500 /	4	12
of	10101011		bytes			9000 bytes	bytes	bytes
10101010						-		
	64-1522 / 9022 bytes							
	84-1542 / 9042 bytes							

- Each device is identified by a 48 bit Media Access Controller (MAC) address (a.k.a. hardware address or Layer-2 address).
- The type length field is interpreted as a length of the frame in bytes for values below 1500 otherwise as the type of the protocol carried by Ethernet. The most famous number is 0x0800: IP.
- Note that in network protocol headers all numbers are big endian

General Network technologies Moving the data around

For reference: endianess

Endianess³ refers to the way a multi-byte number is stored in a byte-addressable memory. Example: take today's date as a number 20100205 or in hexadecimal notation 0x0132b46d

Big Endian	Addr Addr + 1 Addr + 2		Little Endian	Addr Addr + 1 Addr + 2	
	Addr+2	b4		Addr+2	32
	Addr+3	6d		Addr+3	01
also call	ed IBM stan	dard,			
5	PowerPC, a CPUs, the	XBox	 also called standard, 	non-IBM used by Inte	I

General Network technologies Moving the data around

イロン イヨン イヨン イヨン

Moving data in a network

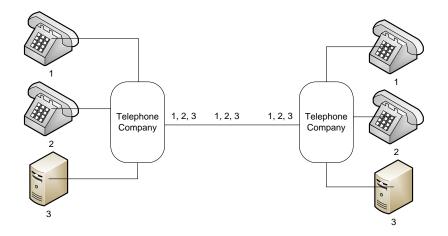
- Most modern networks do not use a shared medium anymore. They use *point-to-point* links.
- Devices connect to other devices either directly or via a switch
- The term *switch* comes from the world of telephony (c.f. switch-board)
- There are two main paradigms in switching: circuit-based and packet-based. Both correspond to important general communication paradigms in networking: connection-oriented and connection-less

Introduction Protocols

Networks for Data Acquisition

General Network technologies Moving the data a<u>round</u>

Circuit based switching



イロン イヨン イヨン イヨン

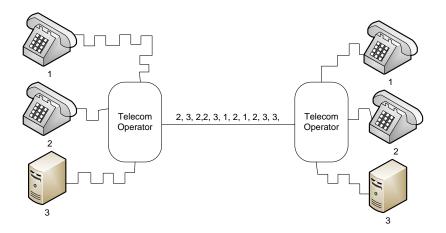
э

General Network technologies Moving the data around

イロン イヨン イヨン イヨン

æ

Packet based switching



General Network technologies Moving the data around

Ethernet switching

Δ

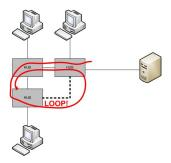
How does the switch know where to send a packet? By using a very simple algorithm

- A frame is received
- ► The source MAC address is added to the *MAC address table* at the entry reserved for the port on which the frame was received. This is how addresses are *learned*.
- The destination MAC address is searched in the MAC address table. If found the packet is sent to the port found in the table
- If not found the packet is sent to all ports except the one on which it was received⁴.

Introduction to Networks in DAQ	
《日》 《圖》 《注》 《注》 三世	<i>S</i> Q

General Network technologies Moving the data around

Thou shalt have no loops!



 Ethernet devices have no idea about the network topology

- When there are loops sending a broadcast or any frame with an unknown MAC address will trigger an avalanche
- This can bring a network down!
- Modern switches have loop protection for example in the form of IEEE 802.1D (Spanning tree), but these are "heavy" tools. Better use VLANs (next slide) and careful design. <=> <=> =

General Network technologies Moving the data around

Broadcasts

- Normally a Ethernet host will only accept frames whose destination address matches its own MAC address⁵
- To send a frame to all devices on the connected Ethernet segment use a broadcast frame
- \blacktriangleright The destination address for a broadcast is FFFFFFFFFFFFFFFFFF, that 48 \times $1 \rm s$
- Switches will re-transmit a received broadcast frame on all ports!
- Broadcasts the basis many configuration and discovery protocols: LLDP, ARP, DHCP, etc...
- There are also *multicasts* but they are much less used and not treated here

⁵MACs can be put into the so-called *promiscuous* mode, when they will accept any frame

General Network technologies Moving the data around

Virtual LANs (VLANs)

- The problem: In a large network it is not good that broadcasts go throughout the network ("broadcast storm"). Or one wants want to create isolated networks on the same Ethernet for security reasons
- **The solution**: Create Virtual Local Area Networks (VLANs)
- VLANs can be tagged (then there is an additional 16-bit identifier field in the Ethernet header) to identify them, or untagged in which case they are identified by membership of ports
- No frame, not even a broadcast, will pass VLAN boundaries in a switch

・ロン ・回と ・ヨン ・ヨン

Network Protocols

"Il semble que la perfection soit atteinte non quand il n'y a plus rien à ajouter, mais quand il n'y a plus rien à retrancher."

Antoine de Saint Exupery

向下 イヨト イヨト

"In network protocol design, perfection is achieved not when there is nothing left to add, but when there is nothing more to take away." [2]

IP TCP/IP networking

Protocols and protocol suites

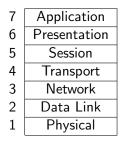


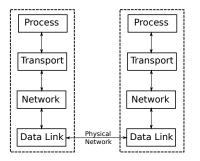
Figure: The OSI model

A (communication) *protocol* is a set of rules and conventions between communication participants. Layering helps to conquer complexity.

< ≣⇒

A 3 >

A simplified Network Model



- The link layer provides the physical interface to the communication medium (such as an Ethernet device)
- The network layer manages the movement of packets in a network

- The transport layer regulates the flow of packets between two hosts. It is accessed via a *socket*
- The app. layer sends and receives data on the socket

The Internet Protocol (IP)

Like most network protocols IP is defined in a Request For Comments (RFC) document, maintained by the Internet Engineering Task Force (IETF). These documents make interesting (albeit sometimes hard) reading.

- There are two variants of IP: IPv4 and IPv6. We will be concerned only with IPv4 here - defined in [3]
- IP is connectionless and unreliable
- IP is designed to work on unreliable transport in a dynamic network (*no central management*)
- IP is designed to be encapsulated into transport layer protocols (in OSI language "data-link layer") there is IP over Ethernet, IP over WiFi, IP over serial lines and...

イロト イヨト イヨト イヨト

IP TCP/IP networking

The Internet Protocol (IP

most importantly:

- 4 回 2 - 4 □ 2 - 4 □

æ

IP TCP/IP networking

The Internet Protocol (IP

most importantly: IP over Avian Carriers (IPoAC) [4].



・ロト ・回ト ・ヨト ・ヨト

æ

The IPv4 header

31 bits				0
version	version IHL type of service		total length	
identification			flags	fragmentation offset
time to live protocol			ł	neader checksum
source address				
destination address				

- time to live: also known as "hop-count", integer decremented by each forwarding device in the network by 1 (limit loops)
- type of service: allows for differential treatment of traffic ("Quality of Service" QoS)

個 と く ヨ と く ヨ と …

Subnets and subnet masks

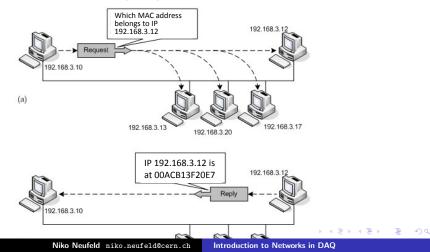
- The Internet serves to connect different networks
- The 32-bit address space is therefore global
- Different Local Area Networks connected must use different (disjoint) portions of the address-space: subnets

31 bits		0	
Network prefix	host address		
Network prefix	subnet prefix	host address	

- ► Take the network whose *network-address* is 137.138.0.0
- We write: 137.138.0.0 netmask 255.255.0.0 or 137.138.0.0/16. This is called a Class-B subnet

Running IP over Ethernet

Have an IP address, need a MAC address: enter the Address Resolution Protocol (ARP)



IP TCP/IP networking

ARP in action

7		eth	0: Capturing - Wiresha	rk	
<u>F</u> ile	Edit View Go Capture	$\underline{A}nalyze \underline{S}tatistics Telephon\underline{y}$	<u>T</u> ools <u>H</u> elp		
	M (M (M (M)) =		• • • 🛧 🛨		0, 0, 🖭 🎬 🖺 📷 🛛
Filter		· · · · · · · · · · · · · · · · · · ·	Expression Clear A	oply	
No	Time	Source	Destination	Protocol	Info
	1 0.000000	Parallel fe:3d:06	Broadcast	ARP	Who has 10.211.55.1? Tell 10.211.55.5
	2 0.000066	Parallel 00:00:18	Parallel fe:3d:06	ARP	10.211.55.1 is at 00:1c:42:00:00:18
	3 0.000072	10.211.55.5	10.211.55.1	DNS	Standard query PTR 1.55.211.10.in-addr.arpa
	4 0.007582	10.211.55.1	10.211.55.5	DNS	Standard query response, No such name
	5 50.380776	10.211.55.5	224.0.0.251	MDNS	Standard query PTR _pgpkey-hkptcp.local, "Q
	6 136.295548	10.211.55.2	10.211.55.255	NBNS	Name query NB VAULT<20>
	7 136.795581	10.211.55.2	10.211.55.255	NBNS	Name query NB VAULT<20>
	8 139.309405	10.211.55.2	10.211.55.255	NBNS	Name query NB VAULT<20>
	9 139.314549	10.211.55.2	10.211.55.255	NBNS	Name query NB VAULT<20>
	10 139.809454	10.211.55.2	10.211.55.255	NBNS	Name query NB VAULT<20>
	11 139.814522	10.211.55.2	10.211.55.255	NBNS	Name query NB VAULT<20>
6			ш		
000	ff ff ff ff ff ff ee	1c 42 fe 3d 06 08 06 00 01	B.=		18
010	08 00 06 04 00 01 00		B.=7.		
020	00 00 00 00 00 00 0a	d3 37 01	7.		
) eth	0: <live capture="" in="" progress<="" td=""><td>Fi Packets: 11 Displayed: 1</td><td>L Marked: 0</td><td></td><td>Profile: Default</td></live>	Fi Packets: 11 Displayed: 1	L Marked: 0		Profile: Default

æ

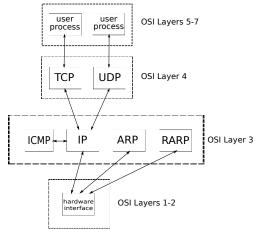
Transport protocols on top of IP

- UDP User Datagram Protocol. Messages (datagrams) of up to 64 kB. UDP is connectionless and unreliable: messages can be lost and arrive out of order. Messages are atomic. A message is transmitted and received in one piece.
- TCP Transmission Control Protocol. TCP implements a reliable, connection-oriented byte-stream. TCP has built-in congestion control and retransmission. This is the most used protocol of all: practically all known "Web" or "Internet" applications use TCP
- SCTP Stream Control Transmission Protocol. A new datagram oriented protocol combining features from UDP and TCP [5].

イロン イヨン イヨン イヨン

IP TCP/IP networking

The TCP/IP protocol suite



The TCP/IP protocol suite (drawing from [6])

Niko Neufeld niko.neufeld@cern.ch Introduction to Networks in DAQ

→ 注→ 注

< 67 ▶

What the programmer sees: the Berkeley socket library

user-space kernel-space

application code network stack

- endpoints of network connections are opened with the socket call
- each socket comes with reserved buffers
- configuration via setsockopt
- can be read almost like a file with read and write.
 For optimal control under Unix use recvmsg [7]

Connecting networks: routing

- How do we connect to Ethernet LANs (or VLANs!) and in general send packets using IP between different networks?
- ▶ Routers⁶ connect different IP networks.
- Routers forward between networks
- Routing decisions are either statically configured⁷ or the result of learning using sophisticated *routing protocols* such as OSPF and IPIP
- Routers only look at the IP part of a packet. Any trace of the original Layer-2 (e.g. Ethernet) part of the packet is lost: for instance: all packets from a router will have the same MAC source address

⁶in the older literature sometimes called gateways ⁷often called Layer-3 switching

Efficiency Networking at the host side DAQ networks

Efficiency



Figure: The Little Tin God also known as "Efficiency" [8]

Efficiency means using resources well. In network-ed systems we are concerned mainly with 2 resources:

- Bandwidth
- CPU and Memory on host-computers

Efficiency Networking at the host side DAQ networks

Protocols for Data Acquisition: transport overheads

Each protocol layer will add some overhead to your network.

Protocol	bytes
Ethernet	40
IP	20
UDP	8
ТСР	24

Example: Sending a 100 byte message using TCP/IP over Ethernet will use 40 + 20 + 24 + 100 = 184 bytes on the wire. Efficiency $= \frac{100}{164} = 0.54$ Lesson: Make the payload as big as possible. Try to reach the MTU: i.e. a 1500 bytes⁸ message $\frac{1500}{1584} = 0.95$

⁸Or better, use non-standard Jumbo frames of 9000 bytes, if all devices on your network support this

Niko Neufeld niko.neufeld@cern.ch Introduction to Networks in DAQ

Efficiency Networking at the host side DAQ networks

Bandwidth efficiency

Bandwidth eaters

- Protocol overheads (headers, trailers)
- Message rate
- Packet loss

Bandwidth savers

- Eliminate repetition and redundant information
- Reduce message rate by coalescence (packing several messages into one)
- Avoid packet loss due to congestion, make protocol tolerant to losses and/or minimize amount of retransmitted information

- 4 同 6 4 日 6 4 日 6

Efficiency Networking at the host side DAQ networks

The Linux network stack

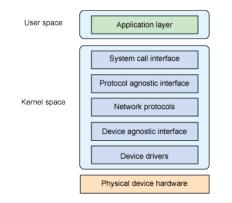


Figure: The Linux Network stack (from [9])

- In Linux packets flow from the device-driver to the sys-call interface in sk_buff structures.
- Transfer to and from the physical hardware from and to the sk_buff is done via DMA
- Layering provides efficient code-reuse and clean separation of protocols, *but* makes hardware off-load more difficult

Burning CPU cycles

- Networking is an expensive business for a host
- Checksums need to be calculated (often requires byte-wise access)
- Data need to be copied (memcpy)
- Headers need to be stripped off or added
- Protocol logic has to be implemented: the Linux TCP stack has several thousand (!) lines of code
- ► → partially addressed by hardware assists. In general the more expensive your NIC the more offload it will offer.

Zero-copy means transferring network data directly to and from the user application without any CPU intervention. In general this is not possible for Ethernet⁹.

⁹Other technologies can do this, e.g. using remote DMA_(Infiniband) ⇒ ≥ ∽००० Niko Neufeld nixo.neufeld@cern.ch Introduction to Networks in DAQ

Efficiency Networking at the host side DAQ networks

イロン イヨン イヨン イヨン

DMA and Interrupts

- DMA Direct Memory Access: the network card (in general peripheral devices) can read and write to the main memory of the computer without intervention from the CPU (saves a lot of CPU cycles!)
- Interrupt The network card needs to inform the CPU when the transfer is finished. It does this by sending an asynchronous signal (*interrupt*) to the CPU
- The CPU stops whatever it is doing and jumps to a special sub-routine (the interrupt handler)

Efficiency Networking at the host side DAQ networks

DMA & interrupts 2

- This jumping is very expensive, because it breaks the current execution of the program and leads to cache-flushes
- On a heavily loaded computer the interrupt rate¹⁰ can reach O(100) kHz.
- ▶ A full-size Ethernet frame makes 12304 bits that means a frame can come in every 12.3 μs

→ ∃ >

Efficiency Networking at the host side DAQ networks

DMA & interrupts 2

- This jumping is very expensive, because it breaks the current execution of the program and leads to cache-flushes
- On a heavily loaded computer the interrupt rate¹⁰ can reach O(100) kHz.
- ▶ A full-size Ethernet frame makes 12304 bits that means a frame can come in every 12.3 μs
- We need to cut down the interrupt rate

¹⁰check /proc/interrupts

Efficiency Networking at the host side DAQ networks

イロト イヨト イヨト イヨト

Interrupt moderation

Wait for several packets, buffering them in the card or DMAing them right away. Then notify (= interrupt) the CPU.

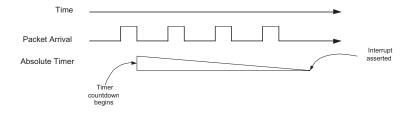


Figure: Absolute rx timer to reduce IRQs from ref. [10]

Efficiency Networking at the host side DAQ networks

Interrupt moderation 2

Unfortunately, if for a change the traffic is light, each packet will incur on average half the latency of the moderation time. Not good for urgent packets like control messages. Add another time which fires after some inactivity

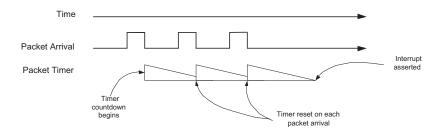


Figure: Receive packet timer to ensure timely delivery from ref. [10]

Niko Neufeld niko.neufeld@cern.ch Introduction to Networks in DAQ

Efficiency Networking at the host side DAQ networks

・ロン ・回と ・ヨン ・ヨン

Tuning a server for DAQ traffic

- Receiving is harder than sending, in particular in a *push* protocol (c.f. lecture by E. Pasqualucci)
- In general provide for lots of buffers in the kernel, big socket buffers for the application and tune the IRQ moderation
- Examples here are for Linux, but can be done for M\$-Windows if need be

```
/sbin/ethtool -G eth1 rx 1020 # set number of RX descriptors in NIC to max
# the following are set with sysctl -w
net.core.netdev_max_backlog = 4000
net.core.rmem_max = 67108864
# the application is tuned with setsockopt
```

イロン イヨン イヨン イヨン

Tuning the network devices for DAQ traffic

DAQ traffic is bursty and usually has a high average load. On the other hand there are not many different types of traffic. A DAQ network is usually "clean".


- Examples here are shown for the HP Procurve family your mileage may vary.
- Reduce the number of output queues, because each queue will get a minimum reserved amount of memory
- Enable jumbo-frames on all ports and VLANs. Nothing reduces interrupt rate and protocol overheads better than larger packets —.

```
sw-d1a03-d1> enable
sw-d1a03-d1# config
sw-d1a03-d1(config)# qos queue-config 2-queues
sw-d1a03-d1(config)# vlan 11
sw-d1a03-d1(vlan-11)# jumbo
```

small edge

Efficiency Networking at the host side DAQ networks

Networks in the LHC DAQ





- Large DAQ networks like the ones used for the LHC experiments need too many ports for a single device.
- They consist of a core, an aggregation layer and sometimes of a de-aggregation / fanout / edge-layer
- Use IP (routing) albeit mostly static

イロン イヨン イヨン イヨン

Efficiency Networking at the host side DAQ networks

Aggregation and Trunking

Trunking a.k.a link aggregation

- Addresses the need for a thicker pipe
- Allows "bundling" several links to one logical link
- Often used between switches
- Increases bandwidth and adds redundancy
- Defined in various standards LACP, 802.3ad

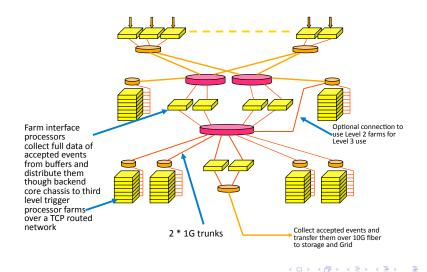
Aggregation layer

- Addresses the need for connectivity where only a limited total bandwidth to a group of devices is needed
- Use a (cheaper) switch to connect multiple hosts
- Use a fast link (or trunk) to connect to the core of the network. This link is called the uplink

イロト イヨト イヨト イヨト

Efficiency Networking at the host side DAQ networks

The ATLAS DAQ network



Efficiency Networking at the host side DAQ networks

Monitoring and debugging

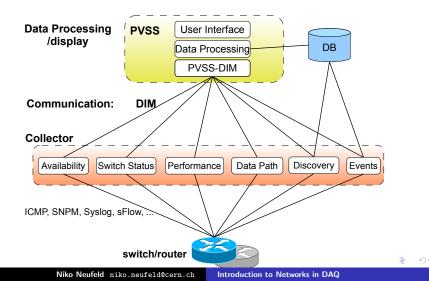
- Network monitoring consists of polling counters and watching out for exceptions. This is done using SNMP.
- Debugging often requires looking at (the headers of) the packets. There are two cases:
 - Detailed analysis of specific events: Wireshark (potentially using port-mirroring)
 - Statistical analysis of packets from many ports with high-speed (1 Gb/s and above) traffic: use sFlow or netflow.

・ロト ・回ト ・ヨト ・ヨト

 For integration of all this info there is a host of frameworks: from open-source (Nedi, Nagios) over proprietary (Spectrum) to home-made

Efficiency Networking at the host side DAQ networks

Integrated network monitoring & control



・ロン ・回と ・ヨン・

This is the end. . .

- Networks are and will be the method of choice to transport large volumes of data
- Buses won't come back
- We have scratched only the surface of many topics: Ethernet and IPv4
- Efficiency in network treatment will remain important: Modern CPUs have no problem with 1 Gb/s but 10 Gb/s are not for free
- LHC and SLHC DAQ systems are / will be large specialized networks
- Many things to explore: remote DMA, Infiniband, etc...

Further Reading & References I

- Wikipedia is an excellent starting point for anything network related
- The Linux man-pages contain often very interesting details
- The RFCs can be very insightful once one has gotten used to the terse, nerdy style
- LAN/MAN Standards Committee, editor. Part 3: Carrier sense multiple access with Collision Detection (CSMA/CD) Access Method and Physical Layer Specifications. IEEE Computer Society, 2008.
- [2] R. Callon. The Twelve Networking Truths. http://www.ietf.org/rfc/rfc1925.txt.

・ 同 ト ・ ヨ ト ・ ヨ ト

Further Reading & References II

- Information Sciences Institute University of Southern California. Internet Protocol DARPA Internet Program Protocol Specification. http://www.ietf.org/rfc/rfc791.txt, 1981.
- [4] D. Waitzman.
 IP over Avian Carriers.
 http://tools.ietf.org/html/rfc1149, 1990.
- [5] R. Stewart, ed. Stream Control Transmission Protocol. http://tools.ietf.org/html/rfc4960, 2007.
- [6] W. Richard Stevens. UNIX Network Programming. Prentice Hall, 1990.
- [7] Marc J. Rochkind. *Advanced UNIX programming*. Addison-Wesley, 2 edition, 2004.

個 ト く ヨ ト く ヨ ト

Further Reading & References III

- [8] Henry Spencer. The Ten Commandments for C Programmers (Annotated Edition). http://geekhideout.com/c-ten-commandments.shtml.
- M. Tim Jones. Anatomy of the Linux networking stack, 2007. http://www.ibm.com/developerworks/linux/library/l-linux-networking-stack/.
- [10] INTEL Corp. Interrupt Moderation Using Intel® GbE Controllers. http://download.intel.com/design/network/applnots/ap450.pdf, 2007.

| 4 回 2 4 U = 2 4 U =